# Optically stimulated slowing of polar heavy-atom molecules with a constant beat phase

Yanning Yin, Supeng Xu, Meng Xia, Yong Xia, 1,2,\* and Jianping Yin State Key Laboratory of Precision Spectroscopy, School of Physics and Materials Science,

East China Normal University, Shanghai 200062, China

2NYU-ECNU Institute of Physics at NYU Shanghai, Shanghai 200062, China

(Received 22 February 2018; published 3 April 2018)

Polar heavy-atom molecules have been well recognized as promising candidates for precision measurements and tests of fundamental physics. A much slower molecular beam to increase the interaction time should lead to a more sensitive measurement. Here we theoretically demonstrate the possibility of the stimulated longitudinal slowing of heavy-atom molecules by the coherent optical bichromatic force with a constant beat phase. Taking the YbF meolecule as an example, we show that a rapid and short-distance deceleration of heavy molecules by a phase-compensation method is feasible with moderate conditions. A molecular beam of YbF with a forward velocity of 120 m/s can be decelerated below 10 m/s within a distance of 3.5 cm and with a laser irradiance for each traveling wave of 107.2 W/cm². Our proposed slowing method could be a promising approach to break through the space constraint or the limited capture efficiency of molecules loadable into a magneto-optical trap in traditional deceleration schemes, opening the possibility for a significant improvement of the precision measurement sensitivity.

### DOI: 10.1103/PhysRevA.97.043403

#### I. INTRODUCTION

Cold or ultracold molecules are playing an increasingly important role in diverse research areas of modern physics [1–4], including quantum simulation [5] and information processing [6,7], studies of ultracold collisions and controlled chemistry [8–10], and precision measurements and tests of fundamental physics [11,12]. Among these significant applications, polar diatomics containing heavy elements are well recognized as quite promising objects for the search of a break of inversion symmetry (P) and time-reversal invariance (T), which would indicate the presence of physics beyond the standard model (SM) of particle physics that is of fundamental importance [13]. For instance, measurements of the electron's electric dipole moment (eEDM) have been widely acknowledged as a powerful tool in this search for physics beyond the SM [14], since the SM and theories that extend the SM predict quite different limits of the values of eEDM that should be detectable using current experimental techniques [15]. Compared to atoms, polar heavy-atom molecules are generally a more advantageous platform for the eEDM measurements because of their stronger degree of polarization, which would not only considerably increase the interaction strength with the eEDM due to the internal electric field of a polar molecule [16] but also suppress important systematic errors arising from motional magnetic fields and geometric phases [17]. Therefore, a new generation of modern eEDM experiments employing polar molecules has been implemented during the past decade and has provided tighter constraints on the parameters of theories that extend the SM [18]. The first molecular determination of the eEDM with YbF molecules obtained an

A more precise measurement of eEDM by minimizing the statistical uncertainty in  $d_e$  requires a more favorable internal effective electric field,  $E_{\rm eff}$ , in the molecule, more intense sources of molecules with better state preparation, and a further increase in the interaction time  $\tau$  of molecules with the applied fields, as is indicated in Ref. [12]. Improvement of  $\tau$  could be achieved by either extending the length of the interaction region, or introducing a much slower and colder molecular beam than the currently used molecular beams produced by supersonic expansion or buffer gas cooling at  $T \approx 4$  K which limited the  $\tau \approx 1$  ms [18,19]. Increasing the interaction length could lead to a considerable loss of the number of detectable molecules due to the divergence of the molecular beam, which could be effectively addressed with transverse laser cooling. Recently, transverse Doppler and sub-Doppler cooling of YbF molecules has been demonstrated by Lim et al. and a feasible coherence time exceeding 150 ms was obtained by cooling the YbF beam below 100  $\mu$ K [24]. However, they also pointed out that the current molecular beam from a cryogenic buffer gas source with a forward speed of ~160 m/s would still require a 24-m-long experiment to make use of these ultracold molecules. In consideration of the space constraint, it is worthwhile to explore a practical and efficient method of longitudinally decelerating the heavy molecules produced from an available beam source to a quite

upper limit on the eEDM of order of  $10^{-28}$  e cm [19], and the subsequent exploration with ThO molecules has improved it to  $|d_e| < 8.7 \times 10^{-29}$  e cm [18], which was then confirmed by the experimental demonstration with trapped HfF<sup>+</sup> ions[20]. Some other candidates for the EDM experiments, such as HgF [21], PbF [22], PbO [23], and TlF [11], have also been discussed or prepared in recent years for a further reduction of the current limit, necessitating higher sensitivity and more stringent rejection of systematic errors.

<sup>\*</sup>yxia@phy.ecnu.edu.cn

low speed, and it would be of more significance to slow the molecular beam to the capture velocity of a three-dimensional (3D) magneto-optical trap (MOT). By further reducing the temperature of the molecules trapped in a MOT or launching the captured molecules in a molecular fountain [12], a substantial improvement of the eEDM measurement sensitivity could be realized.

The past few decades have witnessed a tremendous progress in the techniques of deceleration of molecules, such as the direct laser cooling and Stark decelerator [1–4,25]. Molecules that are amenable to direct laser cooling are basically diatomics with highly diagonal Franck-Condon factors (FCFs), which would minimize the number of required repumping lasers to form a quasicycling transition [26]. Recently, radiation pressure beam slowing using white-light or chirped techniques has been successfully applied to a few species, such as SrF [27], CaF [28,29], YO [30], and the 2D or 3D MOT of the three molecules have been realized [31–34]. Reviewing these achievements, we would notice that the capture efficiency of molecules from a beam into a MOT could be limited by the rather long slowing distance because of the loss to higher vibrational dark states and the transverse divergence during the deceleration process. Radiation pressure force that depends on the scattering rate can be significantly reduced by the multiple sublevels and the Doppler shifts and hence leads to the long slowing distance. Apparently, such situation would be even worse for the heavy molecules used for the precise measurements. Therefore, a deceleration mechanism that is different from the radiation pressure one is required to address these troubles. To date, some approaches that extend the traditional Stark decelerator have been proposed or demonstrated to decelerate the heavy polar molecules, such as traveling-wave deceleration [35,36], alternate gradient (AG) focusing methods [37], and a electrostatic Stark decelerator [38].

Different from the deceleration method above, the idea of stimulated slowing may also open the door for an efficient and short-distance deceleration of the heavy species. The concept of stimulated slowing has been under extensive investigation since the earliest proposals and experimental demonstrations of the rectified dipole force imposed on atoms in the 1980s [39]. The bichormatic force (BCF), which arises from the rapid coherent sequence of absorption and stimulated emission cycles, was then theoretically developed and experimentally applied to the manipulation of several atom species [40,41]. Since 2011, Eyler et al. have actively promoted this field forward on both theoretical and experimental frontiers, and made great contributions to describe and examine the performances of BCF on molecules with more complicated structures and internal degeneracies [42-44], from the phenomenological analysis based on two-level models [42] to the quantitative treatment for multilevel systems by means of the direct numerical solution for time-dependent density matrix [44]. By numerical simulations, they showed that a cryogenic buffergas-cooled beam of CaF could be decelerated nearly to rest without a repumping laser and within a longitudinal distance of ~1 cm. The similar work with MgF [45,46] also verified the effectiveness of stimulated slowing of molecular beams. More recently, Kozyryev et al. experimentally demonstrated the transverse deflection of a cryogenic buffer-gas beam of SrOH using the BCF [47], which should really indicate the potentials of BCF to decelerate the diatomic and polyatomic molecules for precision measurements or for trapping.

Here we theoretically demonstrate the stimulated longitudinal slowing of heavy-atom molecules by the coherent optical bichromatic force, mainly focusing on the rapid and shortdistance deceleration method by keeping a relatively large force exerted on the molecules during the slowing process. On one hand, we will discuss the advantages in magnitude and velocity capture range of decelerating heavy molecule using BCF. On the other hand, we will illustrate the necessity for maintaining a constant phase difference between the two counterpropagating beat notes that form the bichromatic field as the molecules are slowing down. The molecules can be phase-stably slowed under a constant beat phase, which is similar to the concept of longitudinal deceleration with a synchronous phase angle in the electrostatic Stark decelerator [48]. Taking the YbF molecule that is under exploration for the eEDM measurements by the Hinds group [19,24] as an example, we will show that a cryogenic buffer-gas beam of YbF with a forward velocity of 120 m/s can be decelerated below 10 m/s within a distance of 3.5 cm and with a laser irradiance for each traveling wave of 107.2 W/cm<sup>2</sup>. An optional experimental design for producing the bichromatic field and maintaining a large BCF magnitude by a phase-difference compensation method is proposed. The elimination of Zeeman dark states and the need for a repumping laser to avoid premature loss of the molecules to noncycling vibrational states are also discussed.

The paper is organized as follows. Section II gives a brief introduction to the BCF deceleration of heavy molecules with a phase-difference compensation method, based on which one optional experimental setup is proposed. Section III discusses some details for treating the Zeeman or vibrational dark states and shows the simulation results of the bichromatic slowing. Section IV gives a conclusion to this work.

# II. THEORY AND METHOD

## A. BCF in two-level and multilevel systems

To date, various ways have been developed to explain the effects of bichromatic force on the motion of atoms or molecules, such as the  $\pi$ -pulse model [49], dressed-atom picture [50], and direct numerical solutions of the time-dependent density matrix [44]. Among them, the description of the  $\pi$  pulse model could provide us with a most intuitive picture of the interaction mechanism between a bichromatic field (produced by a balanced counterpropagating pair of two-color cw laser beams) and the two-level atoms with a resonance frequency of  $\omega$ .

In a nutshell, each two-color beam with frequencies  $\omega \pm \delta$  (where  $\delta$  is the bichromatic detuning from the atomic resonance frequency  $\omega$ ) can be regarded as a beat note train, which can become a series of  $\pi$  pulses if the laser power is properly tuned. If the counterpropagating beat note trains are sequenced at a proper relative phase, which is  $\pi/2$  (or  $-\pi/2$ ) for an optimal condition, a large net force exerted on atoms can be produced, due to the rapid alternating cycles of absorption and stimulated emission. For example, a large directional deceleration arises when photon absorptions are from the left-traveling beat train and the subsequent emissions are stimulated by the

right-traveling one. The directionality of the BCF can be easily adjusted by changing the sign of the relative phase between the beat note trains. Theoretical study, including  $\pi$ -pulse model and dressed-atom treatments, indicates that the magnitude of the force for a two-level system can reach  $\hbar k \delta/\pi$  with the optimal relative phase of  $\pi/2$ , which is much larger than the radiation pressure force with a maximum of  $\hbar k \Gamma/2$  for  $\delta \gg \Gamma$ . The Rabi frequency of each laser beam should be chosen so that the area of each beat note pulse becomes  $\pi$  to ensure a  $\pi$ -pulse condition, and the optimal Rabi frequency for each beam is  $\Omega = \sqrt{3/2}\delta$ . Besides the magnitude advantage of BCF, the velocity capture range of BCF of  $\delta/k$  is also more favorable than that of radiative force, which would be significantly reduced by the changing Doppler shift during the deceleration process.

However, in a realistic multilevel system of molecule, there are a few imperfections deriving primarily from the internal splitting, degeneracy, and distant dark states, which lead to the complexities in both theoretical study and experimental conditions. While the dark states can be addressed by techniques of destabilization [51] or repumping, the variations in transition strength and frequency shifts from level to level would also cause the reduction of the optimal magnitude of the force, that is, not all of the transitions among the multilevels can be simultaneously driven at the optimal rate with the same laser power and detuning. As there are no analytical solutions to describe this process, a quantitative treatment in multilevel systems by direct numerical solution for the timedependent density matrix in the rotating-wave approximation proposed by Aldridge et al. should offer a satisfactory insight towards the performance of the BCF on the molecules [44]. We would also adopt this treatment in our theoretical analysis of stimulated slowing of heavy molecules if necessary. In the treatment, the equations of motion of the density matrix including spontaneous emission, given by

$$\dot{\rho} = -\frac{i}{\hbar}[H, \rho] + \left(\frac{d\rho}{dt}\right)_{\rm sp},\tag{1}$$

where H is the Hamiltonian including zero-field energies and the interaction terms between the molecule and bichromatic field, are numerically solved for a multilevel system with  $N_u$  upper states and  $N_l$  lower states, and the BCFs for a series of molecular velocities can be calculated by  $F = -\text{Tr}(\rho \nabla H)$ . Different from the two-level model, there are multiple transitions associated with different Rabi amplitudes  $\Omega^0_{ul}$  between the lower-state manifold and the upper-state one, owing to the different electric dipole couplings to the light field. To describe the system more conveniently, a total Rabi frequency amplitude  $\Omega^{\text{tot}}$  can be introduced, which is defined as the quadrature sum of the Rabi amplitudes between the  $N_l$  lower states and each of the  $N_u$  upper states:

$$\Omega^{\text{tot}} = \sqrt{\sum_{j}^{N_l} \left(\Omega_{u_i l_j}^0\right)^2}.$$
 (2)

Investigations on the optimal laser irradiance indicated that like the two-level model, there was an optimal total Rabi frequency amplitude  $\Omega^{tot} = \sqrt{3/2}\delta$  that yielded the most favorable force and velocity capture range [44,46].

### B. Variation of the relative beat phase

Another major reduction of the magnitude of the BCF can be caused by the variation of the relative phase of the counterpropagating beat notes as the molecule situates different positions during the deceleration process. Let us reconsider the expression of the bichromatic field aligned along the z axis formed by a balanced counterpropagating pair of two-frequency laser beams with equal electric-field magnitude  $E_0$  in all four components. The two components in each beam are symmetrically detuned from a carrier frequency  $\omega$  by  $\delta$ , which actually produce two trains of beam notes traveling in opposite directions:

$$E(z,t) = E_{-} + E_{+}$$

$$= 2E_{0}\cos(kz + \omega t)\cos(\delta t + \varphi/4)$$

$$+ 2E_{0}\cos(kz - \omega t)\cos(\delta t - \varphi/4), \qquad (3)$$

where  $E_-$ ,  $E_+$  denote the electric fields of left- and right-traveling beat note train, respectively, k is the wave vector, and  $\varphi = 4\delta z/c$  is the phase difference between the counterpropagating beat note envelopes. In the approximation that the slowing length is much smaller than the beat length, that is,  $z \ll c/\delta$ , the phase difference  $\varphi$  remains approximately constant, as in the cases for CaF, MgF, which are light and amenable to a very short-distance deceleration within  $\sim$ 1 cm [44,46]. However, this assumption is invalid for heavy-atom molecules with a longer deceleration distance for bichromatic longitudinal slowing, though the distance is still much shorter than that for radiation pressure slowing, as we will see below.

Now we will take the YbF molecule as an example to illustrate the variation of the phase difference  $\varphi$  in the deceleration process. This molecule has already been extensively studied and well employed for the eEDM measurements [12,19], and more recently, the one-dimensional sub-Doppler laser cooling of a YbF molecule beam to  $100~\mu\mathrm{K}$  has been demonstrated [24]. With the rotationally closed main transition  $X^2\Sigma_{1/2}^+(v=$ 0, N = 1)  $\leftrightarrow A^2 \Pi_{1/2}(v' = 0, J' = 1/2)$  at 552 nm with a natural linewidth of  $\Gamma = 2\pi \times 5.7$  MHz [12], we calculated the direct numerical solution of the time-dependent density matrix in the rotating-wave approximation for a multilevel system with a lower-state manifold of 12 levels (Zeeman sublevels of the hyperfine structures characterized by  $F = 2, 1^+, 1^-, 0$ and upper-state manifold of four levels (F = 1, 0). The relative electric dipole transition matrix elements  $r_{ij}$  between states  $|i\rangle$  and  $|j\rangle$ , which are defined in units of the total transition band dipole transition moment, can be conveniently calculated following the method in Ref. [52] with the J mixing.

Although a larger magnitude or a wider velocity capture range of the BCF should theoretically be obtained with a larger bichromatic detuning  $\delta$ , we should consider the cost of a laser power requirement that scales as  $\delta^2$ . Here we set  $\delta = 50\Gamma$ , and it corresponds to an irradiance of each laser beam of  $107.2~\mathrm{W/cm^2}$  when the system is driven by the optimal total Rabi frequency amplitude  $\Omega^{\mathrm{tot}} = \sqrt{3/2}\delta$ . The total power of the bichromatic field produced by four laser beams with a diameter of 1 mm would be about 3.4 W to satisfy the irradiance requirement, which is accessible with the modern laser technologies such as the dye laser at this wave band. In order to destabilize the Zeeman dark states of  $m_F = \pm 2$  within

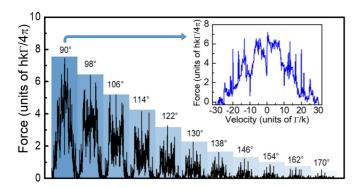


FIG. 1. The calculated relationships between the BCF exerted on YbF molecules and molecular velocities under different phase differences  $(\varphi)$  of the counterpropagating beat note envelopes from  $90^{\circ}$  to  $170^{\circ}$ . The inset shows the optimal BCF effects with  $\varphi=\pi/2$ . All the numerical solutions are calculated based on the time-dependent density matrix for 16 levels, with a 20-G magnetic field with a skewed angle of  $60^{\circ}$ .

F=2 of the ground states for a  $\pi$ -polarized laser beam, a skewed static magnetic field with a magnitude of 20 G and an angle of  $60^{\circ}$  is utilized in our calculation of the BCF. The detuning of the carrier frequency  $\omega$  of the four laser beams from the transition center-of-mass of the system was set to be -40 MHz.

The numerically calculated results for the BCF exerted on YbF as a function of molecular longitudinal velocity are presented in Fig. 1. The inset of Fig. 1 shows the optimal BCF effects with the optimal phase difference of the counterpropagating beat note envelopes of  $\varphi = \pi/2$ . In this optimized condition, we can see from the inset that the velocity capture range of the BCF can still be approximated by  $\Delta v \approx$  $\delta/k = 50\Gamma/k$ , where  $\Gamma/k = 3.15$  m/s for YbF. The average magnitude of BCF for molecules with near-zero velocities is about  $5.6\hbar k\Gamma/2$ . Again, the velocity capture range and magnitude of BCF should indicate the superiority of stimulated slowing over the radiative one. However, Fig. 1 also shows how the velocity-dependent BCF varies under different phase differences from  $90^{\circ}$  to  $170^{\circ}$ , corresponding to a molecular traveling distance of ~5 cm for YbF. Obviously the force magnitude would decrease sharply as the molecular beam travels such a short distance, which motivates us to the way of compensating the variation of this phase difference to maintain a large BCF magnitude while the heavy molecules are being decelerated.

### C. Proposed experimental design

As is well known, in Stark or optical decelerators, the phase stability is essential for the polar molecules to be decelerated under a synchronous phase angle [48]. Time-varying fields synchronized with the moving molecules are employed to phase-stably decelerate the molecular beams, and the slowing process in the decelerator can be viewed as slicing a bunch of molecules with a narrow spatial distribution and velocity distribution out of the incident molecular beam, and decelerating them to arbitrarily low velocities [53,54]. The analogous concept can be introduced into the stimulated slowing of heavy-atom molecules that requires a relatively long deceleration distance.

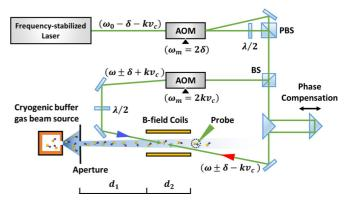


FIG. 2. Proposed experimental design for producing Doppershifted bichromatic field, compensating the phase-difference changes, and producing cryogenic molecular beam with a buffer gas beam source. The expressions labeled within parentheses indicate the laser frequencies after stabilization by some frequency-stabilization method or modulation by the acousto-optic modulators.

The molecules can be slowed under a constant beat phase difference by means of an optical phase compensation method to keep a favorable force over the deceleration process.

According to the discussion above and the practicality of producing both the bichromatic field and a precooled molecular beam, one possible experimental design is proposed in Fig. 2. The molecular beam can be a cryogenic buffer gas beam emitted from a 4-K helium-filled cell, inside which the YbF molecules are generated and precooled. After being well collimated with a small aperture away from the cell, the beam could eventually have a forward velocity of 100-200 m/s and an rms transverse velocity spread  $\Delta v_t^{\rm rms} < 2$  m/s [55]. The molecules will enter the bichromatic slowing region with a length of  $d_2$  after passing through a free flight region with a length of  $d_1$ , and are then probed with some necessary detection techniques following the deceleration. A dc magnetic field with an optimized magnitude and skewed angle relative to the laser polarization is applied throughout the slowing region.

The bichromatic field originates from a single-mode laser with a stabilized frequency tuned at  $\omega - \delta - kv_c$ , where the Doppler frequency shift of  $kv_c/2\pi$  is added to center the coverage of BCF at the velocity of  $v_c$  to take full advantage of its wide velocity capture range. An acousto-optic modulator (AOM) operating at  $2\delta$  is employed to produce two frequencies at  $\omega \pm \delta - kv_c$ , which are combined with a polarizing beam splitter (PBS) and then split by a beam splitter (BS). One beam passes through another AOM operating at  $2kv_c$  to have a frequency of  $\omega \pm \delta + kv_c$  and become a blue-tuned right-traveling beat note train, the other beam will serve as a red-tuned one after an optical delay line to adjust the relative beat phase [49]. Here the optical delay line is also the key for compensating the variation of the beat phase difference during the deceleration process. By synchronizing the position of the delay line with the motion of molecules within a relative short distance, a constant beat phase difference and thus a large BCF can be maintained to effectively decelerate the molecules. The delay line could be translated synchronously by a motorized linear translation stage driven by stepper motors, which is common in modern optical experiments. The required

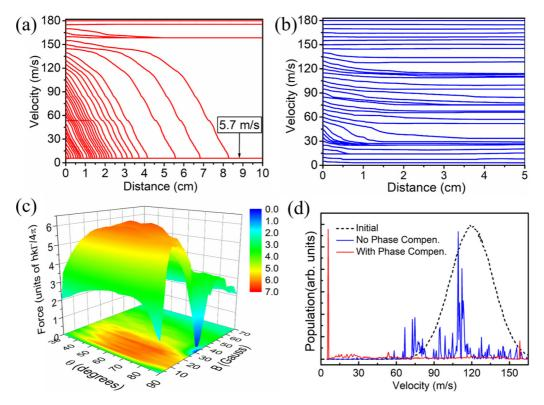


FIG. 3. (a) The changes of the velocities as a function of slowing distance for a constant beat phase difference within the slowing distance. The center of the coverage of BCF is set at  $v_c = 27\Gamma/k = 85$  m/s. (b) Velocities as a function of distance for a varying phase without phase compensation. (c) The dependence of the average BCF near zero velocities on magnitude (B) and angle ( $\theta$ ) of a magnetic field to remix the dark states for a  $\pi$ -polarized laser field. (d) The initial and final longitudinal velocity distributions with and without compensating the beat phase difference. The Monte Carlo simulation results are obtained with the optimal parameters discussed in the text and the conditions of the proposed experimental design in Fig. 2.

translation length of the delay line is moderate, which is only half of the molecular slowing length.

### III. SIMULATION OF BICHROMATIC SLOWING

## A. Treatments for dark states

In this section, we will compare the bichromatic deceleration with and without compensating the varying relative beat phase using Monte Carlo simulations. Before that, the treatments for the dark states within transition manifold or the distant incoherently coupled dark states should be considered, which would otherwise cause the BCF to diminish rapidly to zero. It is well known that the Zeeman dark states will always exist in a system where the ground-state multiplicity of degenerate projection quantum states m exceeds that of the excited state by at least 2, regardless of the polarization of the laser that couples the two manifolds [51]. Solutions to this problem have been discussed in Refs. [44,46] for the BCF in multilevel systems, in which two common schemes including a skewed magnetic field and a rapid polarization switching are investigated. Here for the bichromatic deceleration of YbF, we will adopt the former scheme for the multiple transitions driven by a  $\pi$ -polarized laser field, by applying a magnetic field with a magnitude B and an angle  $\theta$  relative to the light polarization to remix the dark states. Using the optimal laser irradiance discussed in Sec. II determined from the optimal total Rabi frequency amplitude  $\Omega^{\text{tot}}$  for  $\delta = 50\Gamma$ , the magnitude and angle of the magnetic field was surveyed with the numerical calculation for a 16-level system in order to find the optimum parameters. The dependence of the average BCF near zero velocities on B and  $\theta$  is shown in Fig. 3(c), which indicates an optimal B=20 G and  $\theta=60^\circ$ . With these parameters, the resultant velocity-dependent force profile has been shown in the inset of Fig. 1.

Whether to use a repumping laser to avoid premature loss of the molecules to distant vibrational dark states has also been discussed in previous publications [42,44,46], but what we want to emphasize here is that for a heavy molecule to be decelerated by BCF, there is almost no doubt that the repumping laser should be added over the deceleration process. Although molecules with favorable A - X (0 - 0)Frank-Condon factors  $f_{00}$  which is typically larger than 0.9 are widely utilized for the laser slowing, they will be lost out of the system in hundreds or even dozens of spontaneous decay cycles without repumping lasers. The interaction time between the molecule and the laser field will be limited by  $t_{\text{lim}} = [P_e \Gamma(1 - f_{00})]^{-1}$  where  $P_e$  is the average excited-state population. A reasonable estimation of  $P_e \approx 1/7$  was verified in early works [44,46] and also confirmed in our simulation for YbF by averaging the calculated upper-state fraction. Consequently we can estimate the  $t_{\rm lim} \approx 2.7 \ \mu \text{s}$  for YbF with  $f_{00} = 0.928$  [12]. Obviously it is impossible to effectively decelerate a heavy molecule within a moderate distance in such a short time, as can be seen in the following discussion.

#### B. Simulation results and discussion

To investigate the performance of the BCF slowing of YbF under the optimal parameters for  $\delta = 50\Gamma$  discussed above including laser irradiance, magnetic field, and repumping light, we first surveyed the deceleration effectiveness for molecules with different initial velocities using the velocity-dependent force illustrated in Fig. 1. Assuming that all the molecules begin to be decelerated from the same position, the changes of the velocities as a function of slowing distance are simulated. With the center of the coverage of BCF at the velocity of  $v_c =$  $27\Gamma/k = 85$  m/s, the simulation results are shown in Fig. 3(a) for a constant beat phase difference within the slowing distance and Fig. 3(b) for a varying one without a phase compensation method. We can see from Fig. 3(a) that molecules with initial velocities below 140 m/s could be decelerated to the same final velocity of  $\sim$ 5.7 m/s within a distance of 5 cm. This limiting value of final velocity depends on the velocity capture range of the BCF and the selected value of  $v_c$ . After implementing a series of simulations of bichromatic slowing with different  $v_c$ , we find that the molecules can be decelerated to the lowest final velocity of 5.7 m/s with  $v_c = 27\Gamma/k$ . Without the phase compensation, however, a 5-cm-long distance corresponding to a relative beat phase change of  $\sim 80^{\circ}$  would lead to the reduction of BCF that has been shown in Fig. 1. Consequently, the deceleration of molecules yields a poor performance as shown in Fig. 3(b).

We also carried out a Monte Carlo simulation with the optimal parameters used above and the conditions of the proposed experimental design given in Sec. II. A buffer-gas precooled and collimated molecular beam with a forward velocity of  $v_f =$  $(120 \pm 20)$  m/s flies freely for a distance of  $d_1 = 5$  cm before being illuminated by the bichromatic field for a distance of  $d_2$ . The initial and final longitudinal velocity distributions with and without compensating beat phase difference are shown in Fig. 3(d). A considerable fraction of the YbF molecules can be slowed to a velocity of  $\sim$ 5.7 m/s with a deceleration efficiency of about 1.2% after passing through a BCF region with  $d_2 = 3.5$  cm. Here we set  $d_2 = 3.5$  cm because there is a compromise between the transverse divergence and the initial velocities that can be decelerated, since Fig. 3(a) indicates that a longer distance is required to decelerate a molecule with a larger speed. The average time for the deceleration is  $\sim 1.51$ ms, much larger than the out-of-system decay time  $t_{lim}$ , so the rempumping lasers for addressing vibrational dark states are indispensable. As discussed in Sec. II, the distance that the optical delay line should be changed to compensate the varying beat phase difference is just  $d_2/2 = 1.75$  cm. The deceleration result for a non-phase-compensating case is also given in Fig. 3(d), where there are almost no molecules that can be slowed below 10 m/s, as can be expected according to the discussion above.

### C. Further verification of BCF slowing

For further verification of the effectiveness of bichromatic slowing for heavy molecules with a constant relative beat phase, we conducted similar numerical calculations and simulations on the BaF molecule, which has also been regarded as a promising candidate for eEDM measurements [56]. Considering the attainable laser power, we employed

TABLE I. Parameters and results in Monte Carlo simulations of bichromatic slowing with a phase-difference compensation (P.C.) method, assuming that the molecular beams to be decelerated have an initial  $v_f = (120 \pm 20)$  m/s and a free-flight distance of  $d_1 = 5$  cm before being slowed. The lifetime of  $A^2\Pi_{1/2}$ , the Frank-Condon factor, and the transition wavelength of A-X (0-0) of BaF molecule are from Ref. [57].

	YbF	BaF
Mass (amu)	192.1	156.3
Lifetime of $A^2\Pi_{1/2}$ (ns)	28	56
Frank-Condon factor of $A$ - $X$ (0-0)	0.928	0.9508
Wavelength of $A$ - $X$ (0-0) (nm)	552	860
Saturation irradiance $I_s$ (mW/cm <sup>2</sup> )	4.42	0.58
Irradiance per beam (W/cm <sup>2</sup> )	107.2	107.2
Magnetic-field magnitude (G)	20	10
Magnetic-field angle	60°	70°
Force near zero velocity $(\hbar k\Gamma/2)$	5.6	9.6
Velocity capture range (m/s)	158	339
Center velocity for Doppler shift (m/s)	85	73
Deceleration distance with P.C. (cm)	3.5	3.0
Average deceleration time with P.C. (ms)	1.51	0.564
Deceleration efficiency with P.C. (%)	1.2	4.1

the identical laser irradiance as used in YbF's case in the simulation of stimulated slowing of BaF, which corresponds to a bichromatic detuning of  $\delta=139\Gamma$  for this molecule. The simulation results and the relevant parameters used in the calculations are summarized in Table I, in which we also list the counterparts of YbF for comparison. It can be inferred from the table that the heavy molecules with a smaller saturation irradiance,  $I_s=\pi h c \Gamma/(3\lambda^3)$ , and a larger ratio of  $\Gamma/k$  will yield larger magnitude and velocity capture range of BCF, and thus can be decelerated more rapidly and efficiently from a molecular beam with a higher initial forward velocity.

# IV. CONCLUSION

We have theoretically demonstrated the possibility of the stimulated longitudinal slowing of heavy-atom molecules by the coherent optical bichromatic force. Several highlights are summarized below.

- (1) Taking the YbF meolecule as an example, we show the advantages in magnitude and velocity capture range of decelerating heavy molecules using BCF. Using an bichromatic detuning of  $\delta = 50\Gamma$  and an optimized dark-state-eliminating magnetic field of 20 G and  $60^{\circ}$ , the velocity capture range of the BCF can be 158 m/s and the average magnitude of BCF with near-zero velocities can be  $5.6\hbar k\Gamma/2$ .
- (2) We explain the necessity and method for maintaining a constant phase difference between the two counterpropagating beat notes as the molecules are slowing down, and an optional experimental design is proposed accordingly.
- (3) We show that a rapid and short-distance deceleration of heavy molecules by phase-compensation method can be realized. A beam of YbF with a forward velocity of 120 m/s can be decelerated below 10 m/s within a distance of 3.5 cm and with a laser irradiance of 107.2 W/cm<sup>2</sup>, which is attainable

with modern lasers. By comparing the simulation results of YbF with those of BaF, we conclude that the molecules with a smaller saturation irradiance and a larger ratio of  $\Gamma/k$  are amenable to a more rapid and efficient stimulated slowing.

In conclusion, the stimulated longitudinal slowing of heavy-atom molecules could be a promising approach to break through the space constraint or the limited capture efficiency of molecules loadable into a MOT in traditional molecular deceleration schemes. The prospects of decelerating a large fraction of molecules to the capture velocity of a 3D MOT will pave the way for a significant improvement of the precision measurement sensitivity by further reducing the

temperature of the molecules or launching them in a molecular fountain [12].

#### **ACKNOWLEDGMENTS**

We acknowledge support from the National Natural Science Foundation of China under Grants No. 91536218 and No. 11374100, the Natural Science Foundation of Shanghai Municipality under Grant No. 17ZR1443000, the outstanding doctoral dissertation cultivation plan of action of ECNU under Grant No. PY2015026, and the 111 project of China under Grant No. B12024.

- J. Doyle, B. Friedrich, R. V. Krems, and F. Masnou-Seeuws, Eur. Phys. J. D 31, 149 (2004).
- [2] L. D. Carr, D. DeMille, R. V. Krems, and J. Ye, New J. Phys. 11, 055049 (2009).
- [3] D. S. Jin and J. Ye, Chem. Rev. 112, 4801 (2012).
- [4] D. DeMille, J. M. Doyle, and A. O. Sushkov, Science 357, 990 (2017).
- [5] A. Micheli, G. K. Brennen, and P. Zoller, Nat. Phys. 2, 341 (2006).
- [6] D. DeMille, Phys. Rev. Lett. 88, 067901 (2002).
- [7] S. F. Yelin, K. Kirby, and R. Côté, Phys. Rev. A 74, 050301 (2006).
- [8] B. C. Sawyer, B. K. Stuhl, M. Yeo, T. V. Tscherbul, M. T. Hummon, Y. Xia, J. Klos, D. Patterson, J. M. Doyle, and J. Ye, Phys. Chem. Chem. Phys. 13, 19059 (2011).
- [9] M. T. Hummon, T. V. Tscherbul, J. Kłos, H.-I. Lu, E. Tsikata, W. C. Campbell, A. Dalgarno, and J. M. Doyle, Phys. Rev. Lett. 106, 053201 (2011).
- [10] R. V. Krems, Phys. Chem. Chem. Phys. 10, 4079 (2008).
- [11] L. R. Hunter, S. K. Peck, A. S. Greenspon, S. S. Alam, and D. DeMille, Phys. Rev. A 85, 012511 (2012).
- [12] M. R. Tarbutt, B. E. Sauer, J. J. Hudson, and E. A. Hinds, New J. Phys. 15, 053034 (2013).
- [13] J. Erler and M. Ramsey-Musolf, Prog. Part. Nucl. Phys. 54, 351 (2005).
- [14] N. Fortson, P. Sandars, and S. Barr, Phys. Today 56(6), 33 (2003).
- [15] M. E. Pospelov and I. B. Khriplovich, Sov. J. Nucl. Phys. 53, 638 (1991) [Yad. Fiz. 53, 1030 (1991)].
- [16] E. A. Hinds, Phys. Scr. **T70**, 34 (1997).
- [17] J. J. Hudson, B. E. Sauer, M. R. Tarbutt, and E. A. Hinds, Phys. Rev. Lett. 89, 023003 (2002).
- [18] J. Baron, W. C. Campbell, D. DeMille, J. M. Doyle, G. Gabrielse, Y. V. Gurevich, P. W. Hess, N. R. Hutzler, E. Kirilov, I. Kozyryev, B. R. O'Leary, C. D. Panda, M. F. Parsons, E. S. Petrik, B. Spaun, A. C. Vutha, and A. D. West, Science 343, 269 (2014).
- [19] J. J. Hudson, D. M. Kara, I. J. Smallman, B. E. Sauer, M. R. Tarbutt, and E. A. Hinds, Nature (London) 473, 493 (2011).
- [20] W. B. Cairncross, D. N. Gresh, M. Grau, K. C. Cossel, T. S. Roussy, Y. Ni, Y. Zhou, J. Ye, and E. A. Cornell, Phys. Rev. Lett. 119, 153001 (2017).
- [21] V. S. Prasannaa, A. C. Vutha, M. Abe, and B. P. Das, Phys. Rev. Lett. 114, 183001 (2015).
- [22] N. E. Shafer-Ray, Phys. Rev. A 73, 034102 (2006).

- [23] S. Eckel, P. Hamilton, E. Kirilov, H. W. Smith, and D. DeMille, Phys. Rev. A 87, 052130 (2013).
- [24] J. Lim, J. R. Almond, M. A. Trigatzis, J. A. Devlin, N. J. Fitch, B. E. Sauer, M. R. Tarbutt, and E. A. Hinds, Phys. Rev. Lett. 120, 123201 (2018).
- [25] S. A. Moses, J. P. Covey, M. T. Miecnikowski, D. S. Jin, and J. Ye, Nat. Phys. 13, 13 (2016).
- [26] M. D. Rosa, Eur. Phys. J. D 31, 395 (2004).
- [27] J. F. Barry, E. S. Shuman, E. B. Norrgard, and D. DeMille, Phys. Rev. Lett. 108, 103002 (2012).
- [28] V. Zhelyazkova, A. Cournol, T. E. Wall, A. Matsushima, J. J. Hudson, E. A. Hinds, M. R. Tarbutt, and B. E. Sauer, Phys. Rev. A 89, 053416 (2014).
- [29] B. Hemmerling, E. Chae, A. Ravi, L. Anderegg, G. K. Drayna, N. R. Hutzler, A. L. Collopy, J. Ye, W. Ketterle, and J. M. Doyle, J. Phys. B 49, 174001 (2016).
- [30] M. Yeo, M. T. Hummon, A. L. Collopy, B. Yan, B. Hemmerling, E. Chae, J. M. Doyle, and J. Ye, Phys. Rev. Lett. 114, 223003 (2015).
- [31] M. T. Hummon, M. Yeo, B. K. Stuhl, A. L. Collopy, Y. Xia, and J. Ye, Phys. Rev. Lett. 110, 143001 (2013).
- [32] J. F. Barry, D. J. McCarron, E. B. Norrgard, M. H. Steinecker, and D. DeMille, Nature (London) 512, 286 (2014).
- [33] S. Truppe, H. J. Williams, M. Hambach, L. Caldwell, N. J. Fitch, E. A. Hinds, B. E. Sauer, and M. R. Tarbutt, Nat. Phys. 13, 1173 (2017).
- [34] L. Anderegg, B. L. Augenbraun, E. Chae, B. Hemmerling, N. R. Hutzler, A. Ravi, A. Collopy, J. Ye, W. Ketterle, and J. M. Doyle, Phys. Rev. Lett. 119, 103201 (2017).
- [35] N. E. Bulleid, R. J. Hendricks, E. A. Hinds, S. A. Meek, G. Meijer, A. Osterwalder, and M. R. Tarbutt, Phys. Rev. A 86, 021404 (2012).
- [36] J. van den Berg, S. Mathavan, C. Meinema, J. Nauta, T. Nijbroek, K. Jungmann, H. Bethlem, and S. Hoekstra, J. Mol. Spectrosc. 300, 22 (2014).
- [37] M. R. Tarbutt, H. L. Bethlem, J. J. Hudson, V. L. Ryabov, V. A. Ryzhov, B. E. Sauer, G. Meijer, and E. A. Hinds, Phys. Rev. Lett. 92, 173002 (2004).
- [38] Q. Wang, S. Hou, L. Xu, and J. Yin, Phys. Chem. Chem. Phys. **18**, 5432 (2016).
- [39] A. P. Kazantsev and I. V. Krasnov, JETP Lett. 46, 332 (1987).
- [40] R. Grimm, Y. B. Ovchinnikov, A. I. Sidorov, and V. S. Letokhov, Phys. Rev. Lett. **65**, 1415 (1990).

- [41] C. Corder, B. Arnold, and H. Metcalf, Phys. Rev. Lett. 114, 043002 (2015).
- [42] M. A. Chieda and E. E. Eyler, Phys. Rev. A **84**, 063401 (2011).
- [43] S. E. Galica, L. Aldridge, and E. E. Eyler, Phys. Rev. A 88, 043418 (2013).
- [44] L. Aldridge, S. E. Galica, and E. E. Eyler, Phys. Rev. A 93, 013419 (2016).
- [45] D. Dai, Y. Xia, Y. Fang, L. Xu, Y. Yin, X. Li, X. Yang, and J. Yin, J. Phys. B 48, 085302 (2015).
- [46] X. Yang, C. Li, Y. Yin, S. Xu, X. Li, Y. Xia, and J. Yin, J. Phys. B 50, 015001 (2016).
- [47] I. Kozyryev, L. Baum, L. Aldridge, P. Yu, E. E. Eyler, and J. M. Doyle, Phys. Rev. Lett. 120, 063205 (2018).
- [48] S. Y. T. van de Meerakker, H. L. Bethlem, and G. Meijer, Nat. Phys. 4, 595 (2008).

- [49] J. Söding, R. Grimm, Y. B. Ovchinnikov, P. Bouyer, and C. Salomon, Phys. Rev. Lett. 78, 1420 (1997).
- [50] L. Yatsenko and H. Metcalf, Phys. Rev. A 70, 063402 (2004).
- [51] D. J. Berkeland and M. G. Boshier, Phys. Rev. A 65, 033413 (2002).
- [52] T. E. Wall, J. F. Kanem, J. J. Hudson, B. E. Sauer, D. Cho, M. G. Boshier, E. A. Hinds, and M. R. Tarbutt, Phys. Rev. A 78, 062509 (2008).
- [53] H. L. Bethlem, G. Berden, and G. Meijer, Phys. Rev. Lett. 83, 1558 (1999).
- [54] J. R. Bochinski, E. R. Hudson, H. J. Lewandowski, G. Meijer, and J. Ye, Phys. Rev. Lett. 91, 243001 (2003).
- [55] E. S. Shuman, J. F. Barry, and D. DeMille, Nature (London) 467, 820 (2010).
- [56] M. G. Kozlov, A. V. Titov, N. S. Mosyagin, and P. V. Souchko, Phys. Rev. A 56, R3326 (1997).
- [57] T. Chen, W. Bu, and B. Yan, Phys. Rev. A 94, 063415 (2016).